

Executive Summary







- Kuantum Papers Ltd., is one of the largest Agro based paper manufacturers in India and is committed to manufacturing wood free, high quality maplitho, creamwove, copier and specialty paper.
- The company has an Integrated manufacturing facility of 148,500 MTPA with 4 Paper machines, Agro and Wood based pulping, Co-generation Power plant & Chemical Recovery Plant.
- Kuantum's products are extensively used in the printing of books, notebooks, annual reports, directories, envelopes, diaries, calendars, computer and office stationery.
- It has a strong long-lasting pan India dealership network of 90+ dealers from which it undertakes order based manufacturing.
- The company caters to marquee clients like Wal-Mart, McGraw Hill, Kukoyo(Mumbai), Thomson, Lotus Global, Navneet Publications, Oxford University Press, Macmillan amongst others.
- Kuantum maintains a Social Farm forestry programme, thus contributing to future source of wood chips.

YTD FINANCIALS (INR Mn)

Revenues

INR 5,784

EBITDA

INR 859

EBITDA Margin

14.85%

PAT

INR 91

PAT Margin

1.57%

EPS

INR 1.04





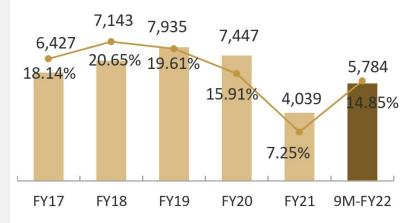
COMPANY OVERVIEW

About Kuantum Papers



- Incorporated in 1980, Kuantum Papers started its commercial operations in an economically backward village of Hoshiarpur, Punjab.
- They started their commercial operations with 30 TPD and are currently operating at 450 TPD, after completion of their backward integration project in March'21.
- Due to its location in the foothills of the Shivalik range, Kuantum Papers has been strategically utilizing agro residues like wheat straw, sarkanda and bagasse along with wood chips, veneer waste & bamboo to make high quality paper.
- The company's fully integrated manufacturing facility spread across 259 acres helps it gain advantage in terms of better operational efficiency and higher product offering.
- Kuantum's product offerings include maplitho, creamwove, copier paper and value-added specialty products like Azurelaid papers, parchment paper, cartridge paper, ledger paper, stiffner paper and coloured paper with a GSM range of 48 180 GSM.
- The company's major area of operations lie within 1,000 kms of the plant in Northern and Eastern India with a strong dealership network, many of whom have been associated with Kuantum since 3 generations.
- The company manufacturers its products on an order-based system from its 90+ dealer network.
- The company's social farm forestry program includes wood plantations of around 1,500 hectares. Post their maturity these plantations will be used as wood source for their facility hence contributing to better margin performance.

Operational Revenue (INR Mn) & EBITDA Margin



Production MT



Board of Directors





Sh. Jagesh Khaitan - Chairman

- Sh. Jagesh Khaitan is the Chairman of Kuantum Papers Ltd. He was earlier the Vice Chairman and MD of Amrit Banaspati Co. Ltd. and remained President of Indian Vanaspati Producers Association IVPA.
- His entrepreneurial spirit and passion has been one of major drivers for the company's growth by way of establishing a wide marketing network across India.
- He has been the recipient of the prestigious award 'UDYOG RATNA' honored by PHD Chamber of Commerce & Industry given by the then Chief Minister of Punjab, in the year 2005, towards his excellent and dedicated contribution to the State of Punjab.



Mr. Pavan Khaitan - Managing Director

- Pavan Khaitan is a graduate in Commerce from Punjab University and a qualified Chartered Accountant. He joined the company in 1997 as the CEO and has been spearheading various initiatives that have rationalized the cost, enhanced quality, focused on specialty paper and ultimately optimizing their resources to their fullest.
- He has been instrumental in undertaking projects including debottlenecking and overall upgradation of the paper mill. Under his aegis, the backward integration cum upgradation project has been successfully completed in March 2021 with a capital outlay of INR 4440 million.
- Branding of paper products in a commoditized paper business has paid rich dividends, as a result of which the company has grown strength to strength. Under his leadership, Kuantum has forayed into Specialty paper products contributing to the product profile. He has focused on continuous de-bottlenecking ultimately leading to higher production in MT every year.



D.S Sandhawalia - *Director (Non-Independent)*

- Drishinder Singh Sandhawalia provides guidance and direction on real world business and organizational issues to the management.
- Drishinder has over 35 years experience in consulting and working with businesses in the public and private sectors. He works with the leadership and management team. He is interested in solving problems of organizational stability and change, evaluation and strategy. His expertise in developing and implementing information technology projects has enabled him to build a reputation as a thought leader and innovator in areas of project and knowledge management. His aim is to refresh and rejuvenate management and leadership practice through the breaking of silos, the sharing of transdisciplinary ideas, and the cocreation of new innovations and insights.



Vivek Bihani - Director (Independent)

- Vivek is an Engineer from BITS, Pilani and an MBA from IIM, Bangalore. He has total work experience of around 27 years. He worked with a leading venture capital firm in the early part of his career, turned an entrepreneur in 1998 and since 2009, is supporting high quality entrepreneurs as part of his 2nd innings in venture capital.
- As a venture capitalist, during 1992 1998, he worked with TDICI Limited (now called 'ICICI Ventures'),
 a firm that pioneered venture capital in India and has grown to become one of the largest and most
 successful private equity firms in India.



Shireen Sethi - *Director (Independent)*

- Currently the COO of Network1 Media Pvt. Ltd. and has over two decades of experience as a
 journalist, manager and advisor to many national & global media corporations and has
 founded multiple successful businesses in the media, technology & education sectors.
- She has also been working extensively with FICCI advising the trade body in the Technology Commercialization Department and has been instrumental in multiple initiatives of the organization including The India Innovation Growth Programme (a JV between Lockheed Martin & Ministry of Science & Tech), Millennium Alliance and DRDO-ATAC.



Bhavdeep Sardana - Director (Independent)

- Bhavdeep Sardana, aged 45 years is Master's in Business Administration from Durham University (UK) and Bachelors in Science (Hons.) in Chemistry with Chemical Engineering from Northumbria University, Newcastle Upon Tyne (UK).
- Presently Sr. VP & CEO at The Sukhjit Starch & Chemicals Limited and is responsible for successfully implementing repeated expansions at various units. He leads all B2B sales with Paper, Food & Pharma Majors. He actively engages with State Govts. and Govt. of India on policies affecting the agroprocessing industry and ease of doing business reforms.

Key Management Team



Mr. Roshan Garg - CFO and Senior President (Finance)

A qualified Chartered Accountant (CA) & Company Secretary (CS) by profession, he has 30 + years of work experience in Corporate Finance and Accounts in the manufacturing sector. He has been associated with the company since 2002 and has driven improvement in Corporate Governance and the financial accountability structure as well.

Mr. Ajay Gupta - President (Operations)

He is a B.Tech. (Gold Medalist) in Pulp and Paper technology from University of Roorkee and has over 33 years of experience in the pulp and paper industry. A dynamic professional, who has lead professionals in the area of Manufacturing, Quality Control, Commercial, Human Resource, Marketing, Accounts & Finance, Legal and CSR in his career as unit head of several of the large paper mills in both India and abroad.

Mr. Sanjay Khosla – Senior Vice President (Marketing)

An MBA in Marketing, he has 25 years of experience in Sales and Marketing, exclusively in the Pulp & Paper industry. He has been with Kuantum since the past 19 years and has been successful in creating a loyal network of 90 dealers as well as a demand pull for our products in the market.

Geographical Presence & Sales Model







Order based Manufacturing

- The production is entirely order based and manufacturing is undertaken after the company receives advance orders from dealers/distributors.
- The company does not operate on fixed SKUs. They service their dealers based on customized order sizes, rather than fixed sizes offered by most of the competitors.

Inventory

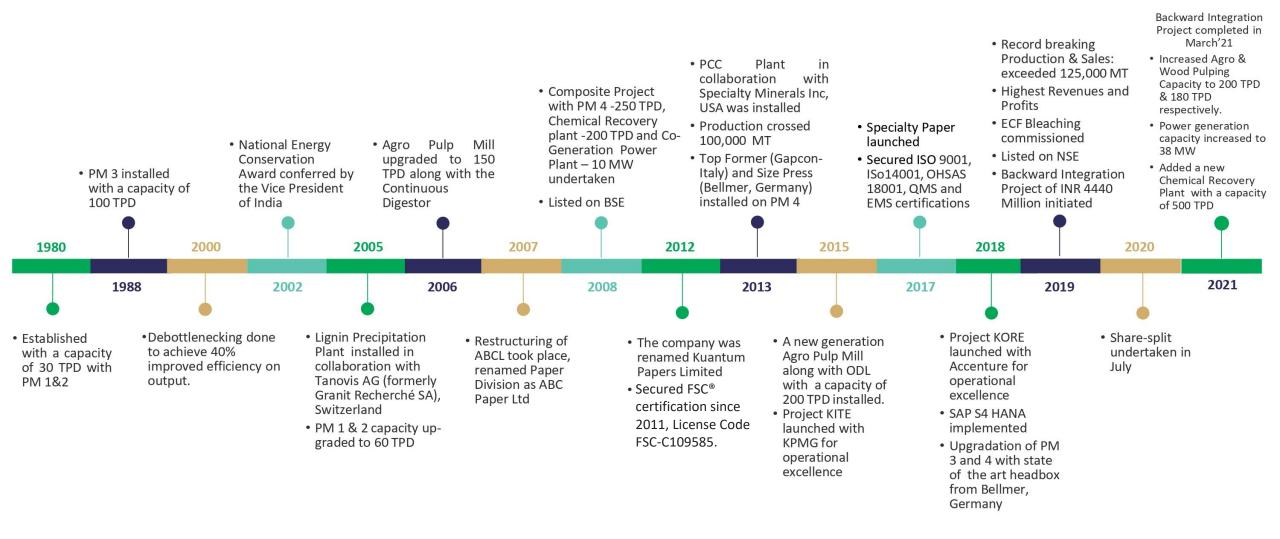
 Inventory of finished goods is low and rarely exceeds three days' production.

Collection Mechanism

 Collection is done strictly within 7 days of date of Invoice.

Company History and Milestones





Marquee Clientele

























































































Key Strengths





Pan India presence with an extensive network of 90+ dealers



Long standing relationship with dealers, many associated with the company for over 3 decades



Largest product Portfolio in the Paper Industry covering Maplitho, Creamwove, Copier and Specialty Paper



Successful in creating a branded portfolio of products



Ability to command a price premium in the range of 5-7% over our competitors due to better quality of products and superior market orientation



Market based sales rather than government orders. Customers are delighted to deal with us rather than our competitors due to regular and timely supplies



Cost savings through executed Backward Integration Project will lead to improved EBITDA margins in the range of 28-30%



Improved infrastructure of paper machines in order to be more cost effective



Located near densely populated Northern Region including NCR, a higher paper consumption market



Strategic location in Punjab with abundant availability of raw materials such as Wheat Straw, Sarkanda, Kana Grass & Bagasse, allows us to get steady supplies at stable prices



Raw Materials are perfect substitutes of each other, so we are not dependent on any single one throughout the year



Future source of wood chips: Social farm forestry programme which will serve us for our future source in-house wood pulp requirement



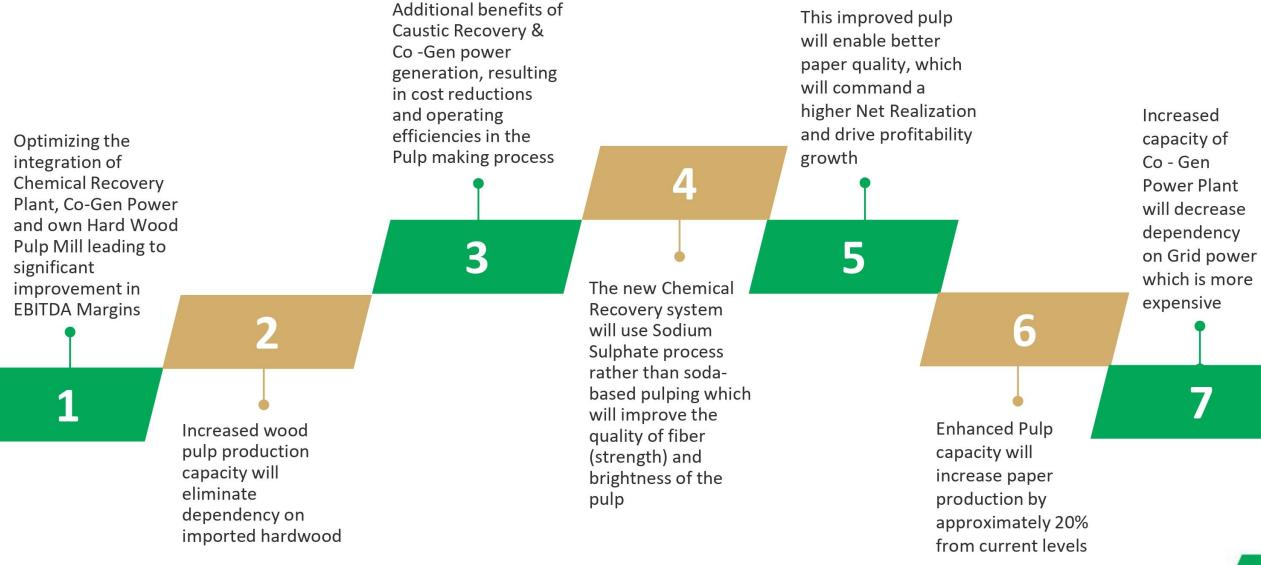


OVERVIEW OF CURRENT OPERATIONS

(Post completion of Project in March'21)

Project Benefits





Current Manufacturing Facilities



Pulping Facilities

Paper Machines

Chemical Recovery Plant

Co-Gen Power Plant

Segment

Capacity



- Total Capacity: 380 TPDAgro based pulp: 200 TPD
- Wood pulp: 180 TPD



- Total capacity: 450 TPD
- Machine 1 30 TPD
- Machine 2 35 TPD
- Machine 3 115 TPD
- Machine 4 270 TPD



- Total Capacity: 700 Solids TPD
- New CRP: 500 Solids TPD
- Existing CRP : 200 Solids

TPD



- Turbines: Total 38 MW
- New: 20 MW & 8 MW
- Existing Turbines: 10 MW
- Boilers: Total 190 TPH
- ➤ New: 130 TPH
- > Existing: 60 TPH

- Kuantum combines agro pulp along with wood pulp and imported pulp in order to produce better quality fibre for paper production
- The different configurations of the four paper machines allow Kuantum to manufacture a wide variety of surface-sized, non surface-sized and valueadded specialty products
- Installed new Chemical Recovery Plant of 500 TPD from Andritz for the treatment of Black Liquor produced in the pulping process
- Caustic soda, which is a costly chemical used in the pulping process is recovered through this plant leading to reduction in operational cost and thus margin improvement
- Installed two new turbines of 20 MW and 8 MW from Siemens, thereby taking the total capacity to 38 MW.
- A new Boiler of 130 TPH from ISGEC has been installed making the total capacity 190 TPH.
- Power costs are expected to come down substantially in the range of INR 2.3-2.5 per unit

Description



Paper Machines

Total capacity: 450 TPD

- PM 1 30 TPD
- PM 2 35 TPD
- PM 3 115 TPD
- PM 4 270 TPD

Benefits from this project:

- Increase in paper production capacity from 375 TPD to 450 TPD
- Improvement in the quality of the paper produced along with better efficiency

The different configurations of the four paper machines allow Kuantum to manufacture a wide variety of surfacesized, non surface-sized and value-added specialty products





A transformative effort undertaken for up-gradation, replacement and addition of machinery across these 3 areas at a cost of 4400 mn:

1. Pulping Facilities

2. Chemical Recovery Plant

3. Co-Gen Power Plant

Pulping Facilities

Total Capacity: 380 TPD

Agro based Pulp: 200 TPD

Wood Pulp: 180 TPD

Capacity Expansion Programme:

- The company has replaced the older vintage Wood Pulp Mill of 70 TPD with a new state of the art pulp street to increase this pulp capacity to 180 TPD
- Agro pulping capacity has also been optimized to operate at 200 TPD

Benefits from this project:

- Reduce the dependency on imported Hard Wood Pulp
- Increased pulping capacity leading to higher production of paper



Kuantum Papers ** Poper Moters

Chemical Recovery Plant

Total Capacity: 700 TPD of Black Liquor Solids

New CRP: 500 Solids TPDExisting CRP: 200 Solids TPD

A chemical recovery plant of 500 TPD supplied by Andritz has been installed to process caustic from Black Liquor

The Chemical Recovery Plant has three major components:

- Recovery Boiler
- Evaporator
- Recausticizing Plant

Benefits from this Project:

- Upgradation of the existing plant has improved the operational efficiency & the capacity has been increased by 3.5 times by installation of new plant
- The treatment of black liquor helps in regenerating Caustic soda up to 95% in the recovery process

Note: Caustic soda is an expensive chemical used in the pulp making process



Kuantum Papers *** Poper Moters

Co Gen Power Plant

Turbines: Total 38 MW

New: 20 MW & 8 MW

Existing Turbines: 10 MW

Boilers: Total 190 TPH

New: 130 TPH

Existing: 60 TPH

The need of the hour is to be self-sufficient in power requirement in order to sustain operations

on a long term basis.

Kuantum has a captive Co-generation Power Plant in which they have added:

- A high pressure CFBC Boiler supplied by ISGEC
- Two highly efficient back pressure turbines of 20 MW and 8 MW, supplied by SIEMENS

Benefits of this plan:

- Improved overall efficiency
- Reduction in power cost to almost 50% of current rate per unit

Reduction to half of the overall cost of power - will be in the range of INR 2.3-2.5 /unit as against INR 4.75-5.0/unit currently





Effluent Treatment Plant



The company has up-graded existing Effluent Treatment

Plant with an objective of sustained parameters of treated

effluent as well as to be 'future ready' to meet all

Environmental norms.

Effluent Treatment facility had been divided into two streams:

- Low COD Street-1 is with Aerobic treatment
- High COD Street-2 is with Anaerobic treatment

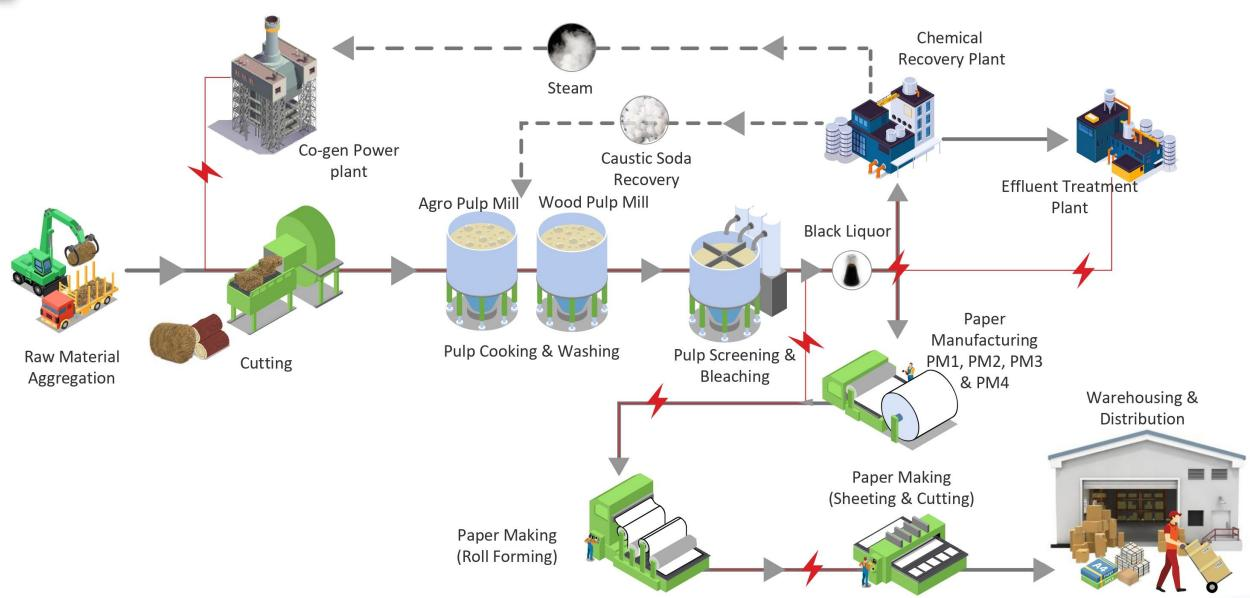
The treated effluent is used to irrigate almost 2000 acres of fields in the surrounding villages, through a network of pipelines laid by the Company at its expense





Manufacturing Process





Raw Material Sourcing



Kuantum has an integrated Pulping facility with separate Agro Pulping and Wood Pulping streets having a total capacity of 380 MT of pulp per day for paper manufacturing.

Kuantum uses the following agro residues in its Agro Pulping Street (200 TPD):

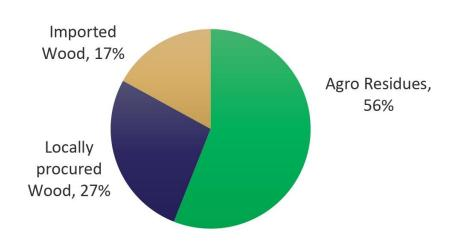
Agro Residue	% Content in Agro Pulp
Wheat Straw	65% - 75%
Sarkanda/Kana Grass/ Kahi Grass	15% -20%
Bagasse	10% - 15%

Wood for Wood Pulping Street (180 TPD) is sourced as follows:

Wood	% Content in Wood Pulp
Wood Chips & Wood logs	85%
Bamboo	15%

Kuantum mainly uses Agro Pulp in Paper Production which is environment friendly. Even wood raw material is procured mostly as wood chips, which is a waste product of the wood industry. Additionally, Kuantum uses veneer waste and imports softwood and hardwood pulp to enhance the quality of its paper.

Raw Material Mix as of FY21



Technical Collaboration with Tanovis AG



TaNovis



The company has a COLLABORATION with Tanovis AG (formerly Granit Recherché Development SA) FOR THE LIGNIN PRECIPITATION PLANT

- Tanovis AG, is a Swiss company with global operations. It is in the business of providing process technologies & innovative products on lignocellulosic biomass.
- Tanovis AG is today known to produce high-purity lignin based renewable products, encompassing industrial, health & nutrition fields.
- Set up first-of-its-kind in the world A Full Scale Lignin Precipitation System, to separate the non-bio degradable lignin from the black liquor.

Technical Collaboration with Specialty Minerals, USA Kuantum Papers



The company has a COLLABORATION with Specialty Minerals Inc.,

- We have a first-of-its-kind backward integrated **PCC** (Precipitated Calcium Carbonate) Plant in an Agro based operations in the world, set up in collaboration with Specialty Minerals Inc.
- Specialty Minerals Inc., USA is a multi-national company operating plants in over 20 countries, producing high performance minerals for use in various product manufacturing processes. Today, Specialty Minerals Inc is the world's largest manufacturer of Precipitated Calcium Carbonates.
- Specialty Minerals Inc has invested approx. INR 254.53 Mn in setting up this PCC plant at our premises.
- Precipitated Calcium Carbonate manufactured is used as a filler during production of paper.



Social Farm Forestry Program





- Social farm forestry programs are green sustainable initiatives undertaken by paper companies in order to contribute to the small and marginal farmers of barren, non fertile land, apart from providing a catalyst to deforestation.
- These initiatives also contribute in securing raw materials within a specific radius hence reducing the over all manufacturing costs and highlighting a dependency on multi year resource visibility.
- Kuantum launched the Social-Forestry Plantation Project and is producing quality clonal plants of Eucalyptus and over the years has covered approximately 1,500 hectares area under clonal plantation.
- We produced about 600 thousand clones in FY 20-21 which are distributed to farmers in the surrounding areas at very nominal prices to promote social forestry.
- We aim to increase our footprint to almost 20 Lac clones In the coming years to ensure a sustainable source of wood material

Corporate Social Responsibility



- Actively participating in Swachh Bharat Abhiyaan through construction of prefabricated toilet facilities in surrounding villages.
- Installation of Sewerage Treatment Plant at Saila Khurd, Bharatpur Jattan and Raniala
- Paving of roads and pathways
- Tree Plantation in Government schools & Panchayat Lands.
- Company run High School
- Installation of Solar Lights in surrounding villages.
- Organizing Blood Donation Camps & Free Medical Check-up Camps.
- Providing Fire Tender facility with staff in case of Emergency in surrounding Villages.
- Distribution of sewing machines to widows & differently-abled women in surrounding villages.
- Financial Assistance to Government Schools and hospitals in surrounding villages
- Installation of RO systems with water Coolers for supply of drinking water free of charge in the vicinity of the mill.

Corporate Social Responsibility



CIVIL WORK UNDERTAKEN IN NEARBY VILLAGES







BEFORE







AFTER

Writing and Printing Products

Kuantum Papers

Agro and Wood based paper plants manufacturing paper using wheat straw, wood chips, sarkanda, bagasse and veneer waste.

Different types of paper: Creamwove, Maplitho, Copier, Ledger, Cartridge, Stiffner, Colour, Parchment and Bond.







Category	Brand	GSM Range
Maplitho	KRESTO	54-120
	KOSHEEN/ KOSHEEN AQUA	58-140
	KOSMO MAPLITHO Ws	60-140
	KOSMO MAPLITHO Ns	
	KUANTUM KAPPA	52-100
Creamwove	KUANTUM GOLD	49-100
	KAPPA PREMIUM	52-100
	KOPY +	49-70
Copier	KEON/ K-ONE/ KONQUER	65-80

Specialty Papers



Category	Brand	GSM Range
Colour	Krayo	49-130
Colour	Kosmo Color	60-130
Lodge	Kreda Ledger	58-90
Ledger	Kodexa Ledger	58-90
Executive Bond	Kuantum Bond	70-100
Color Copier	Kaleela	72
Cartridge	Kosmo cartridge	60-130
Stiffner	Kosmo Stiffner	68-180
Parchment	Kosmo Parchment Ns	105
Parchment	Kosmo Parchment Bf	68-130
Envelope Paper	Kosmo Enveloper	100
Watermark Paper	Railway Bond	58-130
Eco Paper	ECO	48-70







Future Growth Strategy





Focusing on cost optimization and quality enhancement

Creating a portfolio of higher proportion of value added specialty products from additional pulping efficiency achieved

Strengthening of Plant Operations post the Project completion

Foray into New Specialty Products



S No.	Product	Product Photo	Product Description	Industries Used in
1	Food Grade -OGR		Greaseproof paper is made under hygienic conditions from pure wood pulp which gives excellent grease resistance and oil hold out properties	Food Packaging Industries
2	Cup Stock Base			PE convertors, Paper cup making industries
3	Tissue paper		Soft and Absorbent paper used to make napkins, bathroom rolls, kitchen towels, facial tissues, M Folds, C Folds, HRT	Institutions, HORECA, Offices & Homes

Other new products under development include Carry bag Paper, Index Card, Thermal Paper, Blade Wrapper, Anti-Rust Paper, Straws and Medical paper





INDUSTRY OVERVIEW

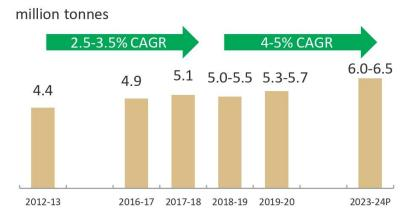
Paper Industry

Kuantum Papers

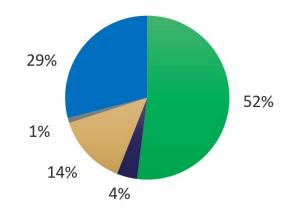
*** Poper Mokers

- In terms of paper production, India contributes about 4.2% to the global market. Domestic paper demand grew by 7.5% in the last decade, while global average growth was 0.5%.
- Currently, the Indian paper industry is valued at INR 70,000 crore, and it is highly fragmented with over 800 paper companies producing about 16 Million Tonnes of domestic paper every paper. The Indian paper industry is projected to grow at a CAGR of 6.5%, with valuation touching INR 99,000 Cr by 2024.
- Of the total domestic production of 16 Million Tonnes of paper, organised players have 48% share in volume terms. They will continue to outpace industry growth, as these companies are backward integrated for raw materials (including power cost), which is ~50% of the cost of paper production.
- India's per capita paper consumption is 14 kg, compared to the world average of 57 kg. It is far below China's 74 kg and the USA's 229 kg per capita consumption. According to the changing scenario, low usage will eventually increase given the growth in the retail, e-commerce, and FMCG sectors, as well as government education efforts and changing lifestyles.
- COVID-19 impacted the W&P segment due to temporary shift to online learning. However, a large section of the student pool does not have access to the infrastructure that is required for virtual learning. We believe, this trend ought to reverse with the country getting back to normalcy and students going back to school.
- A significant portion of the W&P segment will be benefited from the opening up of the economy and the introduction of the National Education Policy 2020.
- Paper prices in the domestic market are being pushed higher by a sharp rally in pulp prices that has caused the closure of small business units. Those with backward integrated plants in the organized market will benefit greatly from this. This would also allow organized players to lower their costs and enjoy higher profits.
- Global pulp prices rallied 30-35% in the last few months amidst a ban on waste paper and solid waste imports by China from 01st January 2021.
- According to CRISIL Research, moderation in industrial activity and exports have dampened the paper consumption by 1-3% in FY20 but growth will rise at a 5-year CAGR of 5-6% to 22 million tonnes by FY25.

Trend in W&P Paper Demand



Domestic Market Mix



■ Packaging Paper/Board ■ Others ■ Newsprint ■ Tissue ■ Writing and Printing Paper





FINANCIAL OVERVIEW

Income Statement



				raperri
Particulars (INR Mn)	FY19	FY20	FY21	9MFY22
Operational Income	7,935	7,447	4,039	5,784
Total Expenses	6,379	6,262	3,746	4,925
EBITDA	1,556	1,185	293	859
EBITDA Margins (%)	19.61%	15.91%	7.25%	14.85%
Other Income	88	88	100	32
Depreciation	251	317	348	350
Finance Cost	284	304	277	514
Exceptional Item	-	-	86	-
PBT	1,109	652	(318)	27
Tax	330	(66)	(191)	(64)
Profit After tax	779	718	(127)	91
PAT Margins (%)	9.82%	9.64%	NA	1.57%
Other Comprehensive Income	(1)	(1)	4	-
Total Comprehensive Income	778	717	(123)	91
Diluted EPS (INR)	8.93	8.23	(1.46)	1.04

Balance sheet



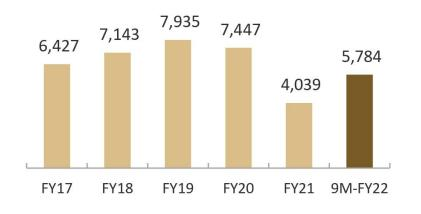
Assets (INR Mn)	FY20	FY21	H1-FY22
Non-current assets			
Property, plant and equipment	10,201	14,263	14,060
Capital work-in-progress	3,096	205	312
Investment property	79	78	77
Other intangible assets	55	17	1
Financial assets			
• Loans	40	40	45
Other financial assets	52	40	40
Income tax assets (net)	-	3	6
Other non-current assets	178	7	10
Total non-current assets	13,701	14,653	14,551
Current assets			
Inventories	924	524	927
Financial assets			
Trade receivable	143	331	383
Cash and Cash equivalents	5	5	17
Other bank balances	190	157	147
• Loans	5	10	9
Others financial assets	72	39	15
Other current assets	454	424	380
Total current assets	1,793	1,490	1,878
Total assets	15,494	16,143	16,429

Equity & Liabilities (INR Mn)	FY20	FY21	H1-FY22
Equity			
Equity share capital	87	87	87
Other equity	8,230	8,085	8,136
Total equity	8,317	8,172	8,223
Liabilities			
Non-current liabilities			
Financial liabilities			
 Borrowings 	4,683	6,137	6,592
 Other financial liabilities 	163	169	163
Provisions	11	12	14
Deferred tax liabilities (net)	272	84	35
Deferred income	55	50	47
Total non-current liabilities	5,184	6,452	6,851
Current liabilities			
Financial liabilities			
 Borrowings 	620	603	570
 Trade payables 	279	448	397
 Other financial liabilities 	1,038	425	333
Other current liabilities	39	35	44
Provisions	3	3	5
Deferred income	4	4	5
Current tax liabilities (net)	10	1	1
Total current liabilities	1,993	1,519	1,355
Total liabilities	7,177	7,971	8,206
Total equity and liabilities	15,494	16,143	16,429

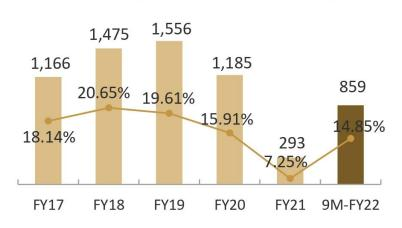
Financial Highlights

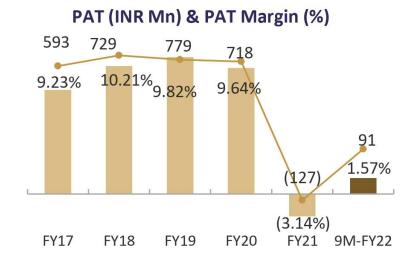


Operational Revenue (INR Mn)

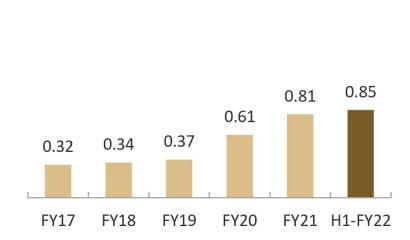


EBITDA (INR Mn) & EBITDA Margin (%)

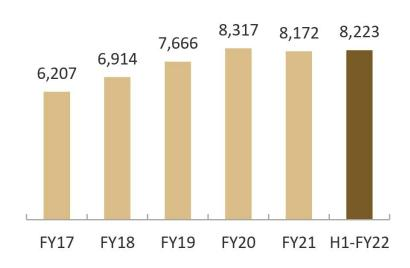




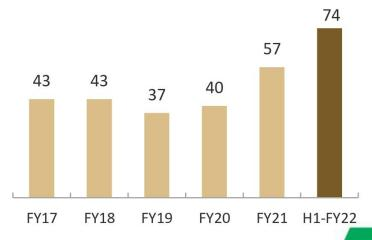
Net Debt to Equity



Net Worth (INR Mn)

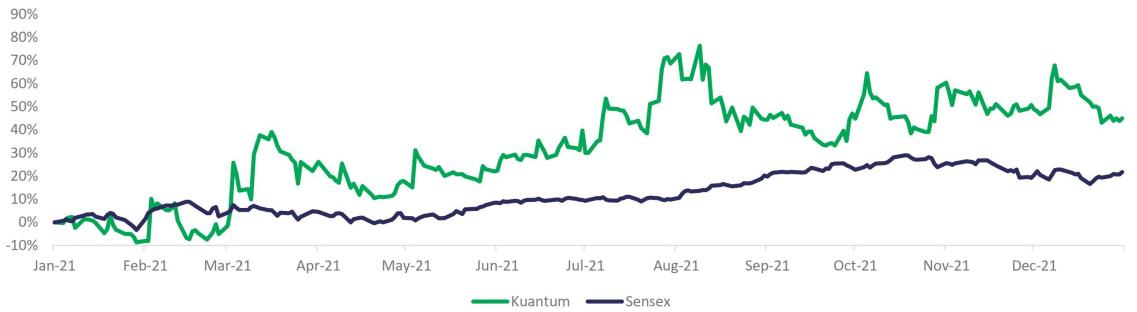


Cash Conversion Cycle



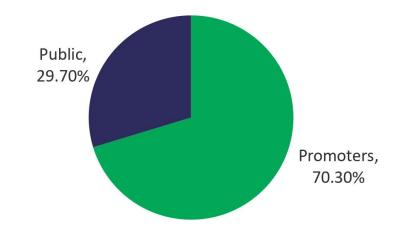
Capital Market Data





Price Data (31st December, 2021)	INR
Face Value	1.0
Market Price	80.3
52 Week H/L	107.5 / 49.1
Market Cap (Mn)	7,024.7
Equity Shares Outstanding (Mn)	87.3
1 Year Avg Trading Volume ('000)	113.3

Shareholding Pattern as on 31st December, 2021



Disclaimer



No representation or warranty, express or implied, is made as to, and no reliance should be placed on, the fairness, accuracy, completeness or correctness of the information or opinions contained in this presentation. Such information and opinions are in all events not current after the date of this presentation. Certain statements made in this presentation may not be based on historical information or facts and may be "forward looking statements" based on the currently held beliefs and assumptions of the management Kuantum Papers Limited ("Company" or "Kuantum Papers Ltd."), which are expressed in good faith and in their opinion reasonable, including those relating to the Company's general business plans and strategy, its future financial condition and growth prospects and future developments in its industry and its competitive and regulatory environment.

Forward-looking statements involve known and unknown risks, uncertainties and other factors, which may cause the actual results, financial condition, performance or achievements of the Company or industry results to differ materially from the results, financial condition, performance or achievements expressed or implied by such forward-looking statements, including future changes or developments in the Company's business, its competitive environment and political, economic, legal and social conditions. Further, past performance is not necessarily indicative of future results. Given these risks, uncertainties and other factors, viewers of this presentation are cautioned not to place undue reliance on these forward-looking statements. The Company disclaims any obligation to update these forward-looking statements to reflect future events or developments.

This presentation is for general information purposes only, without regard to any specific objectives, financial situations or informational needs of any particular person. This presentation does not constitute an offer or invitation to purchase or subscribe for any securities in any jurisdiction, including the United States. No part of it should form the basis of or be relied upon in connection with any investment decision or any contract or commitment to purchase or subscribe for any securities. None of our securities may be offered or sold in the United States, without registration under the U.S. Securities Act of 1933, as amended, or pursuant to an exemption from registration there from.

This presentation is confidential and may not be copied or disseminated, in whole or in part, and in any manner.

Valorem Advisors Disclaimer:

Valorem Advisors is an Independent Investor Relations Management Service company. This Presentation has been prepared by Valorem Advisors based on information and data which the Company considers reliable, but Valorem Advisors and the Company makes no representation or warranty, express or implied, whatsoever, and no reliance shall be placed on, the truth, accuracy, completeness, fairness and reasonableness of the contents of this Presentation. This Presentation may not be all inclusive and may not contain all of the information that you may consider material. Any liability in respect of the contents of, or any omission from, this Presentation is expressly excluded. Valorem Advisors also hereby certifies that the directors or employees of Valorem Advisors do not own any stock in personal or company capacity of the Company under review.



For further information please contact our Investor Relations Representatives:

Mr. Anuj Sonpal Valorem Advisors Tel: +91-22-4903-9500

Email: kuantum@valoremadvisors.com